micuna gince 1973



micuna

Micuna cares for your baby's sleep

We offer safe and environmentally friendly products, so you can create a space for your baby that is full of love.

As a Spanish family business, for more than 50 years we've devoted our lives to the design and creation of bedrooms, high chairs and furniture for the youngest arrivals in your home.

We are located next to the Albufera Natural Park in Valencia, and from here, our products have crossed borders into more than 35 countries, thanks to their design and high quality.

We dream of making the planet better for the future, so all our products are made with wood from sustainable forests, finished with water-based paint and are evolutionary, multifunctional and environmentally friendly.

Quality, safety and natural, evolving designs that care for your baby and the planet



About our products....

At Micuna, the wood for our products is selected from sustainable forests, with water-based finishes, free of toxins and harmful substances.

Our products are designed and manufactured at our facilities in Valencia (Spain) under the premises of ECO-DESIGN.









Made in Spain

















Safety and regulations

At **Micuna**, we always look after the safety and well-being of your baby, updating all our products to **current regulations** and carrying out exhaustive quality controls to ensure that they are complied with.

All our products are manufactured using the best, strongest and most durable materials, with finishes that are suitable for younger children.

We know that the first few months are the

most important, so we have developed our own co-sleeping system for our cradles, endorsed by the latest regulations published

To guarantee the safety of children, Micuna includes locking systems on both our movable side panels and our wheels.

CRADLES: UNE-EN 1130:2020. CO-SLEEPING CRADLES: UNE-EN 1130:2020. **COTS:** UNE EN 716-1:2018 + AC:2019

HIGH CHAIRS: UNE-EN 14988:2018. **CHANGING TABLE:** UNE-EN 12221-2:2009+A1:2013 **TOY:** UNE-EN 71-8:2018.

Cradles



MINI CONVERBABY 10



LULÚ 12



YOU & ME PLUS 16

Accessories



CRADLE TEXTILES

18



CRADLE MATTRESSES

23

Baby's room



CONVERBABY 24



MERI

32



ANNIE BALANCE 34



MARTHA



NORDIKA 44



SWING

46

38

Baby's room



MOUNTAIN



NATURE

56



TREVI

59



DOLCE MAGIC 62



HAPPY



GLOBITO

66



SWEET BEAR



SABANA

70

Textiles and Accessories for Cots



COT TEXTILES

74


82



COT MATTRESSES

80

86



COT CONVERSION KITS

COT ACCESSORIES

Furniture



DRESSERS 90



CHANGING **TABLES**



92

BATHTUB CHANGING **TABLE**

93



WARDROBES

97

Micussori



MIRROR 100



CHILDREN'S HANGER BAR

101



TIPI 102



SAFETY BARRIER FOR COT



LEARNING TOWER

105

High chairs



OVO original

106

112

116

120

Nursing rocking chairs



SOPHIE



MAR

114

118



MOOM



FLOR

NANNY




CONFORT 122



UPHOLSTERY AND NURSING ROCKING CHAIR ACCESSORIES

All colours and sizes shown in this catalogue are subject to variations in contrast to the real ones. Colours are approximate as photographs always distort the true colours. Environmental conditions can change the tone of the wood over time. Micuna Family Brands S.L.U. reserves the right to modify or eliminate its products for aesthetic or commercial improvements. Micuna recommends purchasing the accessories at the same time as the rest of the furniture to avoid possible colour variations.





Cradles

Discover our new collection of the most versatile and evolving cradles on the market

Mini Converbaby 5 in one

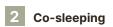
Unlimited versatility with the new Mini Converbaby from Micuna

Turn every stage of growth into a unique moment with the new Mini Converbaby. From co-sleeping to sharing the first nights together with your baby, from a comfortable mini sofa and play table to enjoy fun moments, to a versatile desk for their first drawings or written lines.

Make every moment unforgettable!



1 Cradle 90 x 50 Textiles available on p. 21





3 Mini sofa

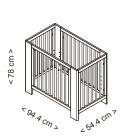




5 Play table

CONVERBABY EVOLVING CRADLE MO-2013 90 x 50

4 Desk



External measurements	Internal measurements	Material	Colour	Bed base heights	Supported Weight	Features	Optional
Height 78 cm Length 94.4 cm Width 54.4 cm	Length 90cm Width 50 cm	Beech Melamine Board	Natural Wax White - Natural Wax	6 heights From the bed base to the floor (including wheels) 20 cm 24.8 cm 31.2 cm 37.6 cm 44 cm 50.4 cm	20 kg	Convertible into a 90x50 cm co- sleeping cradle and a 90x50 cm sofa With 4 wheels, 4 of them have brakes.	Memory foam mattress for Converbaby 90x50cm version CH-2011 Extension kit CP-2014 (Necessary to convert your cradle into a Converbaby) Fabric for Converbaby version 90x50 TX-2009 and TX-2010
Including							

Co-sleeping anchoring straps for bed and bridge with mattress Folding side panel with quick and easy fastening system

Lulú 8 in one

The Micuna Lulú co-sleeping cradle is the most versatile and evolving on the market

The Lulú co-sleeping cradle has 8 different functions to assist with the development and growth of your baby through its various stages:

Includes complementary mattress, bed anchoring system, and is adjustable to 9 different heights.







12


Lulú 8 in one



1 Cradle



2 Co-sleeping



3 Play seat. Your baby will have its whole world at its fingertips.

40.9

Adjustable to 9 co-sleeping heights

Different heights from floor to bed base, including wheels and without

mattress.

(measurements in cm)



4 Play table. Baby's first table to play and paint.

LULU CRADLE MO-1961





Bench. Sit and play all in one. The lower part can be used for storage.



6 **Desk.** Your baby's first schoolmate.



7 Sofa. His/her favourite reading space.



8 **Toy box.** It's time to get organised!

Features

Supported Weight

Colour

Textiles available on pages 18 to 21

External

COLOURS

Optional	What is included
Textiles 33 and TX-934	Anchor straps for bed

Convertible into a cradle, co-sleeping, toy box, desk, sofa, play table, bench and Height 59-85 cm. Length 80 cm White - Natural Wax Lacquered MDF TX-933 Length 89 cm Courtesy Removable side panel. Anthracite - Natural Mattress Plywood beech Width 50cm 37.7 34.5 31.3 24.9 Width 54 cm Wax CH-1974 4 wheels with brakes.

Internal

Material

You & Me Plus 5 in one



1 Cradle. Cradle You & Me Plus adjustable to 7 heights.



2 **Sofa.** With its versatility, You & Me Plus becomes a sofa.



Desk. By raising the base and adjusting it, it turns the cradle into a perfect desk for drawing.

Adjustable to 7 heights
Different heights from floor to
bed base, including wheels and

without mattress. (measurements in cm)



4 **Toy box.** Use the cradle's basket as a practical toy box to store their toys.

YOU&ME PLUS CRADLE MO-1973



44.4 47.6 50.8

41.2



Co-sleeping. A baby's first days are very important. With the You & Me Plus cradle you can comfortably co-sleep. Includes bed anchoring system.


Textiles available on pages 18 to 21







External measurements	Internal measurements	Material	Colour	Supported Weight	Features	Optional	What is included	
Height 69.5-92 cm. Length 87.4 cm	Length 80 cm	Beech	White Natural Wax	9 kgs	Convertible into a co-sleeping, toy box, desk or sofa Removable side panel 4 wheels with brakes	Textiles TX-933 and	Bed anchor straps Courtesy mat	
Width 59.3 cm	Width 50 cm	Lacquered MDF	White - Natural Wax			, missis min zhanes	Mattress CH-1974	





Accessories

We research and analyse global recommendations for babies' sleep and apply them to our products, guaranteeing rest and safety.

Shine





Shine stars print


Measurements	Composition	Colour	Features
80x50 cm	100% cotton percale	White with grey motifs	Duvet and protector both with removable covers. The protector surrounds the entire cradle. Both items include padding.
80x50 cm	100% cotton percale	White with grey motifs	Includes top sheet, fitted sheet and pillowcase.

Nature

SHINE CRADLE PROTECTOR + DUVET KIT TX-934

SHINE CRADLE SHEET SET TX-933





		Measurements	Composition	Colour	Features
NATURE CRADLE PROTECTOR + DUVET KIT TX-934		80x50 cm	Chambray 80% cotton 20% polyester	Beige	Duvet and protector both with removable covers. The protector surrounds the entire cradle. Both items include padding.
NA ⁻	TURE CRADLE SHEET SET TX-933	80x50 cm	100% cotton Percale sheet Chambray wide hem details	White with beige details	Includes top sheet, fitted sheet and pillowcase.

Cradle Textiles

For Converbaby, You & Me Plus and Lulú





*You can combine it with NATURE sheet set TX-933

	Measurements	Composition	Colour	Features
RABBITS CRADLE PROTECTOR + DUVET KIT TX-934	80x50 cm	100% cotton percale and muslin	White- Beige	Reversible duvet. Duvet and protector both with removable covers. The protector surrounds the entire cradle. Both items include padding.
RABBITS CRADLE PROTECTOR + DUVET KIT TX-2009	90x50 cm	100% cotton percale and muslin	White- beige	Reversible duvet. Duvet and protector both with removable covers. The protector surrounds the entire cradle. Both items include padding.
MOUSSE CRADLE SHEET SET TX-2010	90x50 cm	100% cotton percale	Sand	Includes top sheet, fitted sheet and pillowcase.

Claire





	Measurements	Composition	Colour	Features
CLAIRE CRADLE PROTECTOR + DUVET KIT TX-934	80x50 cm	100% cotton percale	White with black motifs	Duvet and protector both with removable covers. The protector surrounds the entire cradle. Both items include padding
CLAIRE CRADLE SHEET SET TX-933	80x50 cm	100% cotton percale	White with black motifs Includes top sheet, fitted sheet and pillowcase	
CLAIRE PACK OF 2 CUSHIONS TX-1843	20x20 cm 24x24 cm	100% percale cotton cover Microfibre filling	White with black motifs	Includes padding. Reversible star and circle designs

Cradle Textiles

For You & Me Plus and Lulú

Galaxy









Colour Features Measurements Composition Reversible duvet. Duvet and protector both with GALAXY CRADLE PROTECTOR 80x50 cm 100% cotton piqué Grey or Beige removable covers. The protector surrounds the + DUVET KIT TX-934 entire cradle. Both items include padding. White with beige details **GALAXY CRADLE SHEET SET** 100% cotton percale 80x50 cm Includes top sheet, fitted sheet and pillowcase. TX-933 Piqué hem details White with grey details GALAXY PACK OF 2 20x20 cm Includes padding. Reversible star and circle 100% percale cotton cover Grey or Beige **CUSHIONS TX-1843** 24x24 cm Microfibre filling

Cradle Mattresses





This mattress has a core of HR Aquapur®, which, thanks to its open cells, facilitates air circulation inside the mattress, making it very breathable, and from a layer of Innogel® memory foam on each side, which adapts to the baby's body, relieving pressures.

Contains a high number of high-density gel particles that delay heat absorption, creating an environment of optimal rest for the baby.

Memory foam mattress CH-1974 cradle 80 x 50 cm

For You & Me Plus and Lulú



CH-1974 (79x49x7 cm)

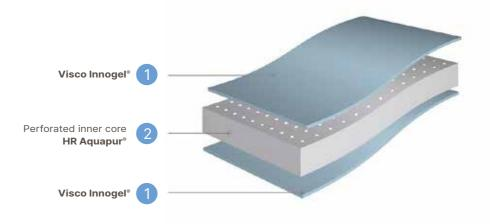
Memory foam mattress CH-2011 cradle 90 x 50 cm

For Converbaby



CH-2011 (88x48x6 cm)









Baby's room

Decorate your baby's room with our new collections

in one **Converbaby**

Evolving, versatile and functional

The new Converbaby is a new evolutionary concept from Micuna®. 12 different conversion in a single product.

The Converbaby combines versatility and style, it's the cot that grows with your family!

It includes all the parts you need to convert the cot into its various sizes and functions (90x50 - 90x70 - 140x70 cm).



• Cradle 90 x50



Mini sofa





Play tableCo-sleeping

in one **Converbaby**



• **Big Cradle** 90 x 70



• **Sofa** Various heights. 140 x 70



Baby Playpen 90 x 70



Bed Barrier-free 140 x 70



• Cot 140 x 70

12 in one Converbaby





Montessori Bed With barriers

Desk

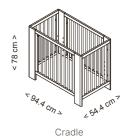
Converbaby: 1 product, 3 sizes and 12 configurations

CONVERBABY 90 x 50

External measurements	Internal measurements	Material	Colour	Bed base heights	Supported Weight	Features	Optional
Height 78 cm Length 94.4 cm Width 54.4 cm	Length 90 cm Width 50 cm	Beech Melamine Board	Natural Wax White - Natural Wax	6 heights From the bed base to the floor (including wheels) 20 cm 24.8 cm 31.2 cm 37.6 cm 44 cm 50.4 cm	20 kg	Convertible into a 90x50 cm co- sleeping cradle and a 90x50 cm sofa With 4 wheels, 4 of them have brakes.	Memory foam mattress for Converbaby 90x50cm version CH-2011 Textile for Coverbaby version 90x50 TX-2009 and TX-2010
Including							

Co-sleeping anchoring straps for bed and bridge with mattress Folding side panel with quick and easy fastening system

Configurations 90x50











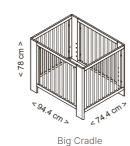
Textiles available on p. 21

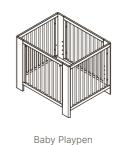
External Internal Supported Weight Material Colour Features Optional Assembly without Adjustable to 6 heights From the bed wheels Height 78 cm base to the floor (wheels Length 90 cm Natural Wax Beech Includes part for Memory foam mattress included) for Converbaby 90x70cm Length 94.4 cm converting the Coverbaby Melamine version CH-2015 White -20 cm 24.8 cm 31.2 cm 37.6 cm Width into children's play park Board 70 cm Natural Wax Width 74.4 cm Fabric for Converbaby version 90x70 TX-2016 50.4 cm and TX-2017

Configurations 90x70

CONVERBABY

90X70







Textiles available on pages 74 to 81

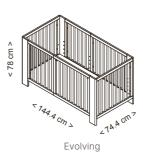




CONVERBABY 140X70	External measurements	Internal measurements	

External measurements	Internal measurements	Material	Colour	Bed base heights	Supported Weight	Features	Optional
Height 78 cm Length 144.4 cm Width 74.4 cm	Length 140 cm Width 70 cm	Beech Melamine Board	Natural Wax White - Natural Wax	Adjustable to 6 heights From the bed base to the floor (wheels included) 22.1 cm 26.9 cm 33.3 cm 39.7 cm 46.1 cm 52.5 cm	30 kg	Convertible into a bed with our without barrier, high sofa, Montessori sofa, baby playpen and desk With 4 wheels, 4 of them have brakes Folding side with quick and easy fastening system	Mattress 140x70cm CH-1294 Pillow 70 cm CH-1097 Textiles of 140 cm

Configurations 140x70





With or without barrier

Montessori or high

With or without barrier Montessori or high



Desk

Textiles available on pages 74 to 81

Meri

The limited edition restyling cot made with beech wood in commemoration of the 50th anniversary of Micuna.

Simply the art of knowing how to work wood as artisans.

Available in four colours: Chantilly, Natural Wax, Mint and Bronze.









Meri







Textiles available on pages 74 to 81

MERI COT 120x60	Ex meas
2 125 cm 7	Heig Leng Wid

External asurements	Internal measurements	Material	Colour
eight 97 cm ngth 125 cm idth 66 cm	Length 117 cm Width 59.5 cm	Beech	Natural Wax Mint Chantilly Bronze

	_	_	
(Adjustable to 5 co-sleeping heights 21.5 cm 31.5cm 36.5cm 41.4 cm 46.8 cm	20 kgs	Convertible into a co- sleeping Fixed side panels. You can remove the side panel and add the safety barrier
	. 5.5 6111		Mith A whoolo 2 of

Bed base Supported

move the side panel and add the safety barrier With 4 wheels, 2 of

them have brakes

COLOURS

Features

Changing table cot CP-744 Relax System Kit CP-1833 Mattress 117x57cm Pillow CH-570

Optional

Co-sleeping kit CP-2007 or P-2008 Montessori safety barrier MONT-1863

Annie Balance

Calm and sweet dreams with the Annie Balance cot

Your baby's rest is assured with our Annie Balance cot. It has an integrated system of soft, pendular, pleasant and natural rocking that will facilitate good rest and calm for your baby.





Annie Balance





Do you prefer it fixed?You can remove the rocking system.





Lock systemIncludes a rocking system with lock.

Textiles available on pages 74 to 81

COLOURS



ANNIE BALANCE COT 120x60	External measurements	Internal measurements	Material	Colour	Bed base heights	Supported Weight	Features	Optional
A GAT CM 7	Height 87 cm Length 122 cm Width 64.1 cm	Length 117cm Width 59.5 cm	Beech	White Natural Wax	Adjustable to 3 heights (no co- sleeping) 27.5 cm 38.5 cm 49.5 cm	20 kg	Includes rocking system with lock Rocking can be removed if you prefer a fixed cot Fixed side panels. Without wheels	Mattress 117x57 cm Pillow CH-570



Martha

The most Scandinavian collection has arrived at Micuna

With an oak finish and manufactured with wood from sustainable forests, the Martha collection, consisting of a cot, wardrobe, bathtub and dresser, to which you can add a changing table, this will be the centre of attention in any room.

The 120x60 cot, also available in size 140x70, convertible into a small bed, it is designed to accompany your baby as he/she grows.





Micuna 41

Martha





External measurements	Internal measurements	Material	Colour	Bed base heights	Supported Weight	Features	Optional
Height 90 cm Length 143.2 cm Width 75 cm	Length 140cm Width 70 cm	Beech Melamine board	Oak	Adjustable to 2 heights (No co- sleeping) 24cm 46.4 cm	30 kg	Convertible into a small bed Fixed side panels. Without wheels	Mattress 137x67 cm Pillow CH-570 Montessori safety barrier MONT- 1863 Textile cot 140x70



External measurements	Material	Colour	Supported Weight	Features	Optional
Height 85 cm Width 95.7 cm Depth 58 cm	Beech Melamine board	Oak	15 kg drawer	3 drawers Soft closing guides with brake Anti-tilt system 4 Feet included	Martha Changing Mat CP- 1968

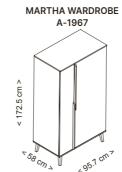


MARTHA CHANGING

External measurements	Internal measurements	Material	Colour	Supported Weight	Features	Optional
Height 10 cm Width 95.7 cm Depth 74 cm	Length 73.4 cm Width 52 cm	Melamine board	Oak	15 kg	Includes wall fastening Rabbits plastic changing mat Anti-tilt system	



971	External measurements	Material	Colour	Supported Weight	Features	Optional
	Height 102.5 cm Width 79 cm Depth 49 cm	Melamine board	Oak	15 kg drawer 15 kg upholstered changing mat 9 kg tub	Convertible into dresser by changing the wheels for fixed feet and removing the tub and other bath elements. Includes tub, soap holder, drain and upholstered PL-622 Rabbits 4 drawers with Soft Closing system	Dresser feet CP-1963



External measurements	Material Colour Supported Weight		Features	
Height 172.5 cm Width 95.7 cm Depth 58 cm	Beech Melamine board	Oak	15 kg drawer / shelf	2 doors with Soft Closing brake Includes hanger bar, 6 shelves and 4 feet





Textiles available on pages 74 to 81

COLOUR





Nordika

Elegance and simplicity

Manufactured with high-quality materials, the Nordika cot combines style and comfort for your baby. Its water-based paints and non-toxic varnishes make it the perfect and safe choice for the youngest members of your house.

Choose your favourite colour and combine the Nordika cot with any of our dressers, ideal for any type of room.





Nordika





Textiles available on pages 74 to 81

COLOURS





ORDIKA COT 120x60	External measurements	Internal measurements	Material	Colour	Bed base heights	Supported Weight	Features	Optional
7 720 COM 3 2 60 CM 7	Height 88 cm Length 120 cm Width 66 cm	Length 117 cm Width 59.5 cm	Beech	White White - Natural Wax Natural Wax	Adjustable to 5 co-sleeping heights 29.5 cm 39.6 cm 44.5 cm 49.4 cm 54.8 cm	20 kg	Convertible into co- sleeping or twin cot Movable side panel You can also remove the side panel and add the safety barrier With 4 wheels, two of them have brakes	Changing table cot CP-744 Relax System Kit CP-1833 Mattress 117x57 cm Pillow CH-570 Drawer cot CP-949 Luxe Co-sleeping kit CP-2007 or CP-2008 Montessori barrier MONT-1863 Twin Kit CP-1774

micuno 47

vicentperisdesign
Funture design & Projects

Bed Swing



Convertible and evolving
The Bed Swing cot of 140 x 70 cm converts into a child's small bed or practical sofa





Swing



The Swing cot redefines the sleeping experience for your baby, thanks to the bed base with relax system that allows the baby to adopt the safest position at bedtime. In addition, it has two bed base and fixed side panels.

Textiles available on pages 74 to 81

COLOURS



SWING COT 120x60



External measurements	Internal measurements	Material	Colour	Bed base heights	Supported Weight	Features	Optional
Height 88 cm Length 128 cm Width 70 cm	Length 117 cm Width 59.4 cm	Beech Lacquered MDF	White - Natural Wax	Adjustable to 2 heights (no co- sleeping) 26 cm 46.4 cm	20 kg	Includes bed base with relax system Fixed side panels.	Mattress 117x57 cm Pillow CH-570

BED SWING COT 140x70	External measurements	Internal measurements	Material	Colour	Bed base heights	Supported Weight	Features	Optional
S UD S S S S S S S S S S S S S S S S S S	Height 93 cm Length 152 cm Width 80.3 cm *Includes bed c	Length 140 cm Width 70 cm	Beech Lacquered MDF	White - Natural Wax	Adjustable to 2 heights (no co- sleeping) 26 cm 46.4 cm	30 kg	Convertible into a small bed You can add the safety barrier to the small bed. Fixed side panels	Mattress 137x67 cm Pillow CH-1097 Barrier MONT-1863 Montessori, bed version only

SWING DRESSER CO-1836	External measurements	Material	Colour	Supported Weight	Features
TITI JOHN LENSON	Height 83.1 cm Width 111.3 cm Depth 61.5 cm	Beech Lacquered MDF Melamine Board	White Natural Wax	15 kg drawer	2 outer drawers with Soft Closing system and an interior drawer with push system Soft closing guides with brake Anti-tilt system

SWING BATHTUB B-1837	External measurements	Material	Colour	Supported Weight	Features	Optional
v 100.9 cm v 200.9 cm v	Height 100.9 cm Width 80.4 cm Depth 49 cm	Beech Lacquered MDF Melamine Board	White - Natural Wax Beige polka dots upholstery	15 kg drawer 15 kg upholstered changing mat 9 kg tub	4 drawers with Soft Closing system Convertible into a dresser by removing the tub and other bath elements With fixed feet Beige polka dots plastic changing mat Includes tub, soap holder and drain	Changing mat cover bathtub TX-1152


SWING WARDROBE A-1835	External measurements	Material	Colour	Supported Weight	Features
v 185 cm v	Height 185 cm Width 111.3 cm Depth 61.5 cm	Beech Lacquered MDF Melamine Board	White- Natural Wax	15 kg drawer / shelf	2 doors with push system 2 drawers with Soft Closing system Hanger with illuminated LED bar and 3 small shelves

Mountain

Meet our most natural cot

The Mountain cot retains the original feel of beech wood, preserving its light, natural tone.

Its light and refined design makes it perfect for any type of











Textiles available on pages 74 to 81

Do you prefer a fixed cot?

You can choose to mount it without wheels and thanks to its height, it does not need movable side panel for access to the baby inside.

Convertible into a co-sleeping with our CP-2007 or CP-2008 accessory.

OURS







Mountain



MOUNTAIN COT 120X60	External measurements	Internal measurements	Material	Colour	Bed base heights	Supported Weight	Features	Optional
2 125 OW 7 7 CPT 2 CULY	Height 84 cm Length 122 cm Width 64.5 cm	Length 117 cm Width 59.5 cm	Beech	White White - Natural Wax Anthracite - Natural Wax Natural Wax Blue Stone	Co-sleeping adjustable to 5 heights 22.6 cm 27.6 cm 32.6 cm 37.6 cm 42.6 cm	20 kg	Convertible into a co- sleeping Fixed side panels You can remove the side panel and add the safety barrier With 4 wheels, two of them have brakes	Mattress 117x57cm Pillow CH-570 Co-sleeping kit CP-2007 or CP-2008 Montessori Barrier MONT-1863



Nature

Textiles available on pages 74 to 81

COLOURS




125 CW 7 5 CW 7	
-----------------	--

NATURE COT 120×60

External measurements	Internal measurements	Material	Colour	Bed base heights	Supported Weight	Features	Optional
Height 83 cm Length 125 cm Width 65.5 cm	Length 120cm Width 60 cm	Beech Lacquered MDF Melamine Board	Wood - White	Adjustable to 2 heights (No co- sleeping) 22.3 cm 42.7 cm	20 kg	Fixed side panels Without wheels	Mattress 117x57cm Pillow CH-570

NATURE BATHTUB B-1921	External measurements	Material	Colour	Supported Weight	Features	Optional
× 102.5 cm ×	Height 102.5 cm Width 79 cm Depth 49 cm	Beech Lacquered MDF Melamine Board	Wood - White	15 kg drawer 15 kg upholstered changing mat 9 kg tub	4 drawers with Soft Closing system Convertible into a dresser by removing the tub and other bath elements Includes feet Includes beige stars upholstery Includes tub, soap holder and drain	Changing mat cover bathtub TX-1152

Big Nature



Big Nature Cot 140x70 cm

Convertible into small bed

Textiles available on pages 74 to 81

COLOURS



BIG NATURE COT 140×70	External measurements	Internal measurements	Material	Colour	Bed base heights	Supported Weight	Features	Optional
189 cm 7 149 cm 7 16 cm 7	Height 83 cm Length 148 cm Width 76 cm	Length 140cm Width 70 cm	Beech Lacquered MDF Melamine Board	Wood - White	Adjustable to 2 heights (No co- sleeping) 17.5cm 46.2 cm	30 kg	Convertible into a small bed Fixed side panels Without wheels	Mattress 137x67 cm Pillow CH-570 Montessori Barrier MONT-1863 , in cot and bed version Textile cot 140x70



Big Trevi





Encourage your child's autonomy with the Micussori line's safety barrier.

An accessory that fits perfectly into any decor, offering peace of mind to parents and freedom to little adventurers.

Textiles available on pages 74 to 81

COLOUR





TREVI COT 120X60	
249.3 cm 2 250.8 om 2 265.5 cm 2	

External measurements	Internal measurements	Material	Colour	Bed base heights	Supported Weight	Features	Optional
Height 84.3 cm Length 120.8 cm Width 65.5 cm *Dry cleaning	Length 117 cm Width 59.5 cm	Beech Lacquered MDF	White - Natural Wax	Adjustable to 3 heights (No co- sleeping) 20.4 cm 30 cm 42.8 cm	20 kg	Fixed side panels With feet	Changing Table cot CP-744 Mattress 117 x 57 cm Pillow CH-570



1	External measurements	Internal measurements	Material	Colour	Bed base heights	Supported Weight	Features	Optional
7	Height 86.6 cm Length 143.8 cm Width 76.1 cm *Includes bed co Dry cleaning	Length 143.8 cm Width 76.1 cm onversion kit	Beech Lacquered MDF	White - Natural Wax	Adjustable to 2 heights (no co- sleeping) 21.5 cm 44 cm	30 kg	Convertible into a small bed You can add the safety barrier both to the small bed and the cot Fixed side panels With feet	Barrier Montessori MONT-1863, only in cot version Mattress 137x67 cm Pillow CH-1097



External measurements	Material	Colour	Supported Weight	Features	Optional
Height 90.4 cm Width 95.6 cm Depth 55 cm	Beech Lacquered MDF Beech veneered board	White - Natural Wax	15 kg per drawer	Features a top shelf with no door for better access Soft closing guides with brake Anti-tilt system	Changing table for dresser CP-1969 See technical page 89



External measurements	Material	Colour	Supported Weight	Features	Optional
Height 104 cm Width 79 cm Depth 49 cm	Beech Lacquered MDF Beech veneered board	White - Natural Wax	15 kg drawer 15 kg upholstered changing mat 9 kg tub	4 drawers Convertible into a dresser by removing the tub and other bath elements With wheels Including plastic changing mat beige stars, tub, soap holder and drain	Bathtub changing mat cover TX-1152 Dresser feet CP-1963

(CHAN	GING TA	BLE CP-
	< 10 cm >	75 cm 2	2550

69	External measurements	Material	Colour	Supported Weight	Features
	Height 10 cm Width 75 cm Depth 55 cm	Lacquered MDF Melamine Board	White Wood	15 kg	Includes plastic changing mat: White: Grey Stars / Beige Dots / Rabbits Wood: Beige Dots / Rabbits

Dolce Magic





LED Lighting

This cot becomes:

- CO-SLEEPING: Optional CP-2007/CP-2008
- DESK: Optional Desk Kit CP-1953

Other optional extras:

• CHANGING TABLE COT : CP-744 CP-949



Textiles available on pages 74 to 81





DLCE MAGIC COT 120X60	External measurements	Internal measurements	Material	Colour	Bed base heights	Supported Weight	Features	Optional
107.5 cm >	Height 107.5 cm Length 125 cm Width 66 cm	Length 117 cm Width 59.5 cm	Beech Lacquered MDF Methacrylate	White White - Natural Wax	Adjustable to 5 heights co- sleeping 31.9 cm 5.1 cm 41.5 cm 44.7cm 52.3cm	20 kg	Includes LED companion light panel with star pattern Battery operated With 4 wheels, two of them have brakes	Drawer CP-949 Luxe Co-sleeping kit CP-2007 or CP-2008 Desk kit CP-1953 Montessori Barrier MONT-1863 Mattress 117 x 57 cm Pillow CH-570

DOLCE MAGIC BATHTUB B-2012	External measurements	Material	Colour	Supported Weight	Features	Optional
7 10 cm 7 100 cm 7 10	Height 104 cm Width 79 cm Depth 49 cm	Lacquered MDF Beech veneered board	White White - Wood	15 kg drawer 15 kg upholstered changing mat 9 kg tub	4 drawers Convertible into a dresser by removing the tub and other bath elements With wheels Including plastic changing mat Grey stars (White) / Beige polka dots (White - Waterwood)	Bathtub changing mat cover TX- 1152 Dresser feet CP-1963
, 7				2 1.9 640	Includes tub, soap holder and drain	

Нарру







COLOURS

Model	Measurements	Composition	Colour	Features
HAPPY PROTECTOR + DUVET KIT TX-1650	120x60	100% cotton percale	White with coloured motifs	Reversible duvet. Duvet and protector both with removable covers. Both items include padding.
HAPPY SHEET SET TX-821	120x60	100% cotton percale	White with coloured motifs	Includes top sheet, fitted sheet and pillowcase.
HAPPY BATHTUB CHANGING MAT COVER TX-1152	80x50 cm	100% fibre towelling	White with coloured motifs	Washable. Does not include mattress.



HAPPY COT 120X60	External measurements	Internal measurements	Material	Colour	Bed base heights	Supported Weight	Features	Optional
100 cm 7	Height 100 cm Length 120 cm Width 65.5 cm	Length 117 cm Width 59.5 cm	Beech Lacquered MDF	White White - Natural Wax	Adjustable to 5 co-sleeping heights 30 cm 36.4 cm 39.6 cm 42.8 cm 52.4 cm	20 kg	Convertible into a co-sleeping and twin cot. You can remove the side panel and add the safety barrier. Movable side panel With 4 wheels, two of them have brakes	Drawer CP-949 Luxe Cot changing table CP-744 Relax Kit CP-1775 Twin Kit CP-1774 Desk kit CP-1953 Montessori barrier MONT-1863 Cot mattress 117 x 57 cm Pillow CH-570

HAPPY BATHTUB B-1940	External measurements	Material	Colour	Supported Weight	Features	Optional
< 104 cm >	Height 104 cm Width 79 cm Depth 49 cm	Lacquered MDF Beech veneered board	White White-Wood	15 kg drawer 15 kg upholstered changing mat 9 kg tub	4 drawers Convertible into a dresser by removing the tub and other bath elements With wheels Includes beige polka dot plastic changing mat/ tub, soap holder and drainer	Bathtub changing mat cover TX-1152 Dresser feet CP-1963

Globito



This cot becomes:

- CO-SLEEPING: Optional CP-2007/CP-2008
- DESK: Optional Desk Kit CP-1953
- TWIN COT: Optional Duo Kit CP-1774

Other optional extras:

- CHANGING TABLE COT : CP-744
- RELAX BED BASE: Relax Kit CP-1775
- BOX: Luxe CP-949



Textiles available on pages 74 to 81

COLOUR

BATHTUB B-970	External measurements	Material	Colour	Supported Weight	Features	Optional
× 104 cm ×	Height 104 cm Width 79 cm Depth 49 cm	Melamine board	White	15 kg drawer 15 kg upholstered changing mat 9 kg tub	4 drawers Convertible into a dresser by removing the tub and other bath elements With wheels Plastic changing mat Tub, soap holder and drain	Bathtub changing mat cover TX-1152 Dresser feet CP-1963 Optional Micussori barrier MONT-1863

LOBITO COT 120X60	External measurements	Internal measurements	Material	Colour	Bed base heights	Supported Weight	Features	Optional
7-20 cm 2 (55.5 cm 2	Height 108 cm Length 120 cm Width 65.5 cm	Length 117 cm Width 59.5 cm	Beech Lacquered MDF	White	Adjustable to 5 co-sleeping heights 35.5 cm 38.7 cm 45.1cm 48.3 cm 54.9 cm	20 kg	Convertible into a co-sleeping and twin cot. You can remove the side panel and add the safety barrier. Movable side panel With 4 wheels, two of them have brakes	Drawer CP-949 Luxe Cot changing table CP-744 Relax Kit CP-1775 Twin Kit CP-1774 Desk kit CP-1953 Montessori barrier MONT-1863 Cot mattress 117 x 57 cm Pillow CH-570

Sweet Bear

The sweetest Micuna cot!







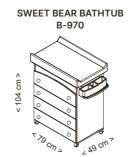




Model	Measurements	Composition Colour		Features	
SWEET BEAR PROTECTOR + DUVET KIT TX-700	120x60	100% cotton percale	White - Grey	Duvet and protector both with removable covers. Both items include padding.	
SWEET BEAR SHEET SET TX-821	120x60 100% cotton percale White - Grey		White - Grey	Includes top sheet, fitted sheet and pillowcase.	
SWEET BEAR BATHTUB CHANGING MAT COVER TX-1152	80x50 cm	100% fibre towelling	White - Grey	Washable. Does not include mattress.	



External measurements	Internal measurements	Material	Colour	Bed base heights	Supported Weight	Features	Optional
Height 99 cm Length 120 cm Width 65.5 cm	Length 117 cm Width 65.5 cm	Beech Lacquered MDF	White	Adjustable to 5 co-sleeping heights 27.5 cm 30.7 cm 37.1 cm 40.3 cm 49.9 cm	20 kg	Convertible into a co-sleeping and twin cot. You can remove the side panel and add the safety barrier. Movable side panel With 4 wheels, two of them have brakes	Drawer CP-949 Luxe Cot changing table CP-744 Relax Kit CP-1775 Twin Kit CP-1774 Desk kit CP-1953 Montessori barrier MONT-1863 Cot mattress 117 x 57 cm Pillow CH-570



External measurements	Material	Colour	Supported Weight	Features	Optional
Height 104 cm Width 79 cm Depth 49 cm	Melamine board	White	15 kg drawer 15 kg upholstered changing mat 9kg tub	4 drawers Convertible into a dresser by removing the tub and other bath elements With wheels Plastic changing mat Grey stars Tub, soap holder and drain	Bathtub changing mat cover TX-1152 Dresser feet CP-1963

Sheet





This cot becomes:

- CO-SLEEPING: Optional CP-2007/CP-2008
- DESK: Optional Desk Kit CP-1953
- TWIN COT: Optional Duo Kit CP-1774

Other optional extras:


- CHANGING TABLE COT : CP-744
- RELAX BED BASE: Relax Kit CP-1775
- Drawer cot: Luxe CP-949

COLOUR

Model	Measurements	Composition	Colour	Features
SABANA PROTECTOR + DUVET KIT TX-700	120x60	100% cotton percale	White - Grey	Duvet and protector both with removable covers. Both items include padding.
SABANA SHEET SET TX-821	120x60	100% cotton percale	White - Grey	Includes top sheet, fitted sheet and pillowcase.
SABANA BATHTUB CHANGING MAT COVER TX-1152	80x50 cm	100% fibre towelling	White - Grey	Washable Does not include mattress

SABANA COT 120X60	External measurements	Internal measurements	Material	Colour	Bed base heights	Supported Weight	Features	Optional
< 102 cm > 102 cm > 102 cm > 103 cm > 1	Height 102 cm Width 65.5 cm Length 120 cm	Length 117 cm Width 59.5 cm	Beech Lacquered MDF	White	Adjustable to 3 co-sleeping heights 28.5 cm 36.6 cm 50.9 cm	20 kg	Convertible into a co-sleeping and twin cot. You can remove the side panel and add the safety barrier. Movable side panel With 4 wheels, two of them have brakes	Drawer CP-949 Luxe Cot changing table CP-744 Relax Kit CP-1775 Twin Kit CP-1774 Desk kit CP-1953 Montessori barrier MONT-1863 Cot mattress 117 x 57 cm Pillow CH-570

SABANA BATHTUB B-970	External measurements	Material	Colour	Supported Weight	Features	Optional
V 104 cm V 709 cm V 7	Height 104 cm Width 79 cm Depth 49 cm	Melamine board	White	15 kg drawer 15 kg upholstered changing mat 9kg tub	4 drawers Convertible into a dresser by removing the tub and other bath elements With wheels Plastic changing mat Grey stars Tub, soap holder and drain	Bathtub changing mat cover TX-1152 Dresser feet CP-1963





Cot Textiles and Accessories

Find mattresses, textiles and kits that best suit your cot

Cot Textiles **Mousse**



Rabbits Textile

- Reversible duvet and protector
- Padding included in duvet and protector
- 100% cotton muslin fabric
- Sheet set with fitted sheet included
- Duvet and removable covers





COLOUR

Reversible duvet

Protector kit

	Measurements	Composition	Colour	Features
RABBITS CRADLE DUVET + PROTECTOR KIT TX-2016	90x70 cm	100% cotton percale and muslin	White - Sand	Reversible duvet Duvet and cover both removable Both items include filling
RABBITS ÚNICO SHEET SET (3 PIECES) TX-2017	90x70 cm	100% cotton percale	Sand	Includes top sheet, fitted sheet and pillowcase
RABBITS* PROTECTOR + DUVET KIT TX-1650	120x60 cm	100% cotton percale and muslin	White - Sand	Reversible duvet Duvet and cover both removable Both items include filling
RABBITS* PROTECTOR + DUVET KIT TX-1732	140x70 cm	100% cotton percale and muslin	White - Sand	Reversible duvet Duvet and cover both removable Both items include filling



Mousse Textile

- Reversible duvet and protector
- Padding included in duvet and protector
- 100% cotton muslin fabric
- Sheet set with fitted sheet included
- Quilted duvet and quilted protector
- Non-removable covers







Quilted with star motif

Sheet set

	Measurements	Composition	Colour	Features
MOUSSE PROTECTOR + DUVET KIT TX-1650	120x60 cm	100% cotton muslin	Blue-Sand / Pink-Sand	Reversible duvet and high quilt no removable cover. Both items include padding
MOUSSE PROTECTOR + DUVET KIT TX-1732	140x70 cm	100% cotton muslin	Blue-Sand / Pink-Sand	Reversible duvet and upper quilt protector with non-removable covers. Both items include padding
MOUSSE SHEET SET (3 PIECES) TX-2017	90x70 cm	100% cotton percale	Sand	Includes top sheet, fitted sheet and pillowcase
MOUSSE SHEET SET (3 PIECES) TX-821	120x60 cm	100% cotton percale	Sand	Includes top sheet, fitted sheet and pillowcase
MOUSSE SHEET SET (3 PIECES) TX-823	140x70 cm	100% cotton percale	Sand	Includes top sheet, fitted sheet and pillowcase

*You can combine it with MOUSSE sheet sets TX-821 and TX-823

micuna 75

Nature





Nature Textile

- Padding included in duvet and protector
- •Removable duvet cover and protector for easy washing
- Chambray textured fabric
- 100% natural bamboo fibre towelling
- Sheet set with fitted sheet included
- Available in two colours











Bathtub changing mat cover

Sheet set

	Measurements	Composition	Colour	Features
NATURE PROTECTOR + DUVET KIT TX-1650	120x60 cm	Chambray 80% cotton 20% polyester	Beige Grey	Duvet and protector both removable covers Both items include filling
NATURE PROTECTOR + DUVET KIT TX-1732	140x70 cm	Chambray 80% cotton 20% polyester	Beige Grey	Duvet and protector both removable covers Both items include filling
NATURE SHEET SET TX-821	120x60 cm	Percale Bed sheet 100% cotton Chambray wide hem details	White with beige details White with grey details	Includes top sheet, fitted sheet and pillowcase
NATURE SHEET SET TX-823	140x70 cm	Percale Bed sheet 100% cotton Chambray wide hem details	White with beige details White with grey details	Includes top sheet, fitted sheet and pillowcase
NATURE BATHTUB CHANGING MAT COVER TX-1152	80x50 cm	100% fibre towelling	White - Grey	Washable Not including mat



Claire Textile

- Padding included in duvet and protector
- •Removable duvet cover and protector for easy washing
- Protector to cover the entire inner perimeter of the cot
- 100% cotton printed fabric
- •100% natural bamboo fibre towelling
- Sheet set with fitted sheet included
- Fun set of decorative cushions



Pack of 2 reversible



Bathtub changing mat cover



Sheet set

	Measurements	Composition	Colour	Features
CLAIRE PROTECTOR + DUVET KIT TX-1650	120x60 cm	100% cotton percale	White with black motifs	Duvet and protector both with removable covers The protector is 18 cm high and surrounds the entire perimeter of the cot Both garments include filling
CLAIRE SHEET SET TX-821	120x60 cm	100% cotton percale	White with black motifs	Includes top sheet, fitted sheet and pillowcase
CLAIRE PACK OF 2 CUSHIONS TX-1843	20x20 cm 24x24 cm	100% cotton percale cover Microfibre filling 100% polyester	White with black motifs	Includes padding Reversible star and circle designs
CLAIRE BATHTUB CHANGING MAT COVER TX-1152	80x50 cm	100% fibre towelling	White - Grey	Washable Not including mat

Galaxy

Cot Textiles **Green Life**



Galaxy Textile

- Reversible duvet
- Filling included in duvet and protector
 Duvet and protector removable covers
- for easy washing
 •Protector to cover the entire perimeter
- •100% cotton printed fabric
- 100% natural bamboo fibre towelling
- Sheet set with fitted sheet included
- Decorative pillow set











Pack of 2 reversible cushions Bathtub changing mat cover

Sheet set

COLOURS ()	Measurements	Composition	Colour	Features
GALAXY PROTECTOR + DUVET KIT TX-1650	120x60 cm	100% cotton piqué	Grey/Beige	Reversible duvet Duvet and protector both removable The protector is 18 cm in height and surrounds the whole perimeter of the cot Both items include filling
GALAXY SHEET SET TX-821	120x60 cm	100% cotton percale Piqué hems	White with beige details White with grey details	Includes top sheet, fitted sheet and pillowcase
GALAXY PACK OF 2 CUSHIONS TX-1843	20x20 cm 24x24 cm	100% cotton percale cover Microfibre filling - 100% polyester	Grey/Beige	Includes padding Reversible star and circle designs
GALAXY BATHTUB CHANGING MAT COVER TX-1152	80x50 cm	100% fibre towelling	White - Grey	Washable Not including mat
GALAXY PROTECTOR + DUVET KIT TX-1732	140x70 cm	100% cotton piqué	Grey/Beige	Reversible duvet Duvet and protector both removable The protector is 18 cm in height and surrounds the whole perimeter of the cot Both items include filling
GALAXY SHEET SET TX-823	140x70 cm	100% cotton percale Piqué hems	White with beige details White with grey details	Includes top sheet, fitted sheet and pillowcase





Green Life Textile

- Padding included in duvet and protector
- Removable duvet cover and protector for easy washing
- 100% cotton printed fabric
- 100% natural bamboo fibre towelling
- Sheet set with fitted sheet included
- Available with high guard or low guard





Bathtub changing mat cover

Sheet set

COLOUR	Measurements	Composition	Colour	Features	
GREEN LIFE PROTECTOR + DUVET KIT TX-1650	120x60 cm	100% cotton percale	White with green motifs	Duvet and protector both with removable covers The protector is 38 cm in height and surrounds the head and half sides of the cot Both items include filling	
NEW GREEN LIFE PROTECTOR + DUVET KIT TX-1650	120x60 cm	100% cotton percale	White with green motifs	Duvet and protector both with removable covers The protector is 18 cm in height and surrounds the whole perimeter of the cot Both items include filling	
GREEN LIFE SHEET SET TX- 821	120x60 cm	100% cotton percale	White with green motifs	Includes top sheet, fitted sheet and pillowcase	



Articulated core mattresses compatible with Micuna Relax System®



At Micuna, we research and analyse the global recommendations for babies' sleep and apply them to our products, guaranteeing rest and safety.

All the mattresses have anti-mite treatment. Made in

High-tech thermosensitive memory foam material. Moulds to the shape of the body under the influence of body temperature. Relieves pressure in risk areas (shoulders, hips and heels). Hypo-allergenic, breathable product.

Articulated core mattress

The inclination improves breathing, reduces the pressure of the head on the mattress, reduces the possibility of positional plagiocephaly, promotes digestion and reduces regurgitation. This system avoids dangerous situations such as the mask effect and reduces CO2 re-breathing.

CH-1740 R&R basic (117x57x10cm) **CH-1741 R&R basic** (137x67x10cm)



- Interior detail PAD core, high density polyurethane.
- Articulated core 25D
- Safe&Clean fabric
- STRECH fabric. The upper side of the mattress is made of technical fabric that allows 60% breathability, preventing moisture from condensing.
- Anti-tipper and Semi-roller (Only the semi-roller has removable covers)

Pillows



CH-570 (60 cm cot)





CH-1097 (70 cm cot)

by micuna

Non-articulated mattresses

Memory Foam Mattress

This memory foam mattress has a core composed of HR Aquapur®, which due to its open cells facilitates the circulation of air inside the mattress, making it very breathable, and a layer of visco Innogel® on each side, which adapts to the baby's body, relieving pressure.

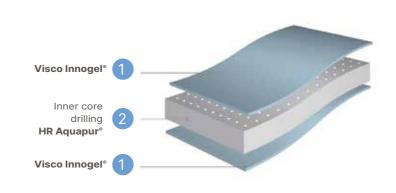
Contains a high number of high-density gel particles that delay heat absorption, creating an environment of optimal rest for the baby.

CH-2015 (88x68x12 cm) Big Converbaby Cradle 90 x 70

CH-1293 (116x57x12 cm) Cot 120 x 60

CH-1294 (137x67x12 cm) Cot 140 x 70





Spring Mattress

This mattress stands out for being highly breathable. Its Bonell spring core allows air circulation, preventing the accumulation of CO2 pockets. It is perfect for babies who tend to sweat at bedtime or live in areas of high humidity. It also has a safety frame that keeps the baby in the centre of the mattress.



Foam Mattress

The foam mattress has an HR Aquapur® core, which has thousands of micro-pores that favour the circulation of air inside the mattress, guaranteeing extraordinary climatic regulation and unique comfort while preventing the accumulation of moisture.



Cot Kits

Co-sleeping



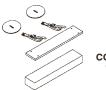
Sleep next to your baby

The co-sleeping kit allows you to sleep peacefully close to your baby whenever you want. It includes fastening straps, adjustment stops, upholstered mattress and base for joining the bed to the cot.









CO-SLEEPING KIT
WITH BRIDGE
CD 2007

Measurements	Composition	Colour	Features	Includes
Height 10 cm Length 110 cm Depth 10 cm	Melamine Board MDF	White	Compatible with framed beds With its many cot positions it can have 3 or 5 bed base positions	Fastening straps Adjustment stops Upholstered mattress Jointing base



Measurements	Composition	Colour	Features	Includes
Height 15 cm Length 15 cm	MDF	White	With its many cot positions it can have 3 or 5 bed	Fastening straps Adjustment stops
Depth 0.3 cm			base positions	



The twin accessory is perfect for joining two cots, whether they are the same or different models, with an easy, simple, safe system. This accessory is ideal to keep our babies sleeping together after birth. The kit also includes a beautiful photo frame, shaped like the little bag the stork carries babies in, which you can personalise with a family photo.





	Measurements	Composition	Colour	Features	Includes
TWIN KIT CP-1774	Height 13.5 cm Length 116 cm Width 13 cm	Melamine Board	White	Includes ceiling, base and mattress. Not compatible with Co-Sleeping Kit or reclining bed base	Two head connection pieces, one of them with built-in picture frame Courtesy Connecting base for both bed bases

Relax System Kit

Cot Kits Desk Kit



Discover all the benefits of Relax System

The inclination improves breathing, reduces the pressure of the head on the mattress, reduces the possibility of positional plagiocephaly, promotes digestion and reduces regurgitation. This system provides the baby with the safest position: sleeping on the back, avoids dangerous situations such as the mask effect and reduces CO2 re-inhalation.

It is complemented with an articulated mattress for two slat base inclinations: 7° and 10°. (Page. 80.)



We research the **World Recommendations** on baby sleep, apply them to our products and guarantee rest and safety.

Check in the **Other** cot **accessories** section that your model is compatible with this accessory.



FACE UP Position

Position that reduces the sudden infant death syndrome.
Position that reduces CO2 re-breathing.



RELAX SYSTEM position

For less CO2 re-breathing we should place our baby at an inclined angle.



..... AIR O2

····· Higher CO2 concentration



The WHO recommends the prone position for the safe and pleasant sleep of the baby.



SIDE-STAND Position

Sleeping on the back reduces the mask effect, whereby a soft or cushioned material can cover the baby's face and impede breathing.





< 117 cm >





Turn the cots listed in the catalogue into a practical and comfortable desk with the optional KIT DESK add-on. When your baby starts school, not only will he be able to use it for homework, but he will also be able to give free rein to his creativity.

Available only for some models of 120x60 cm cradles

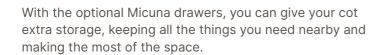


DESK KIT CP-1953

Measurements	Composition	Colour	Features
Height 2 cm Width 117 cm Depth 58 cm	Beech Melamine Board	White	Desk top with lifts adjustable to 4 heights with lifts Can be mounted at an incline

Safety barrier

Cot Kits Accessories





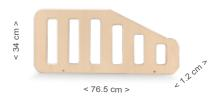
Drawer cot CP-949 Luxe Wood colour



Drawer cot LUXE CP-949	Measurements	Composition	Colour
√ 100 cW 7 100 € 2 cW 2	Height 15.5 cm Width 109 cm Depth 46.5 cm	Melamine Board	White Wood



The Micussori safety barrier provides a safe sleeping environment for the little adventurers at home. It is compatible with the majority of our cots and small beds. Consult compatible models*.



	Measurements	Composition	Colour	Features
SAFETY BARRIER MONT-1863	Height 34 cm Width 76.5 cm Depth 1.2 cm	Lacquered MDF Plywood Beech	White Waterwood	Montessori safety barrier for cots, beds and Tipi Indie. Consult compatible models* Cots 120 x 60: Place at the lowest height of the bed base and without wheels Cots 140 x 70 and small bed: Set at the lowest height of the bed frame *Models compatible with 140 x 70 cots: Big Martha, Big Nature and Big Trevi *Models compatible with small bed 140 x 70: Big Martha, Big Nature and Bed Swing

Changing table cot



If you don't have much space, this is the perfect accessory. With the optional cot changing table accessory CP-744, you can turn your 120×60 cm cot into a changing table cot. It can also be placed in an upright position so that it doesn't disturb your baby at night. Check that it is compatible with the cot you have chosen.





CHANGING TABLE COT CP-744 Height 10 cm Width 53 cm Depth 80 cm

Measurements

Melamine board

Plastic changing mat

Composition

Grey Stars


Beige Polka Dots

Colour

Rabbits

Grey Stars
Supported weight 15 kg

Features





Dressers and Accessories







Ball Knob TI-926 Optional Colours White / Grey / Natural Wax



Star Knob TI-2003
Optional
Colour White
Pack of 2 units





External measurements	Material	Colour	Supported Weight	Features	Optional
Height 80 cm Width 73 cm Depth 46 cm	Beech Lacquered MDF Melamine Board	White	15 kg drawer	4 drawers Includes wall fastening kit Including Ball knob TI-926 White	Dresser changing table CP-1969 Dresser feet CP-1963 Ball Knob TI-926 Grey / Natural Wax Star Knob TI-2003 (Pack 2 pcs.)

DRESSER CO-1804
90 251 cm

External measurements	Material	Colour	Supported Weight	Features	Optional
Height 85 cm Width 95 cm Depth 51 cm	Beech Lacquered MDF Melamine Board	White	15 kg drawer	Available with Star TI-2003 or Ball TI-926 in all colours 3 drawers	Dresser changing table CP-1969



Changing table CP-1969
Colours: White / Wood
Upholstery: Grey Stars / Beige Polka Dots / Rabbits
Combinations available:
White - Grey Stars / Beige Polka Dots / Rabbits
Wood - Beige Polka Dots / Rabbits

Spacious and combinable The new CO-1972 dresser is distinguished by its new three-drawer design in White/Wood colour, allowing plenty of storage for all your baby's accessories. Perfect for any style of children's decoration.

Complete the dresser with the changing table CP-1969 in white or wood.









Beige Polka Dots



DRESSER CO-1972	External measurements	Material	Colour	Supported Weight	Features
290 CM > 200 V CM > CM	Height 90.4 cm Width 95 cm Depth 55 cm	Beech Lacquered MDF Melamine Board	White - Wood	15 kg drawer	Soft Closing System drawers Includes feet Dry cleaning

CHANGING TABLE CP-1969	External measurements	Material	Colour	Supported Weight	Features
L320W7 5820W2	Height 10 cm Width 75 cm Depth 55 cm	Lacquered MDF Melamine Board	White Wood	15 kg	Adjustable to all sizes of our dressers, except Swing and Camb-2006 Includes plastic changing mat: White: Grey Stars / Beige Polka Dots / Rabbits Wood: Beige Polka Dots / Rabbits

Changing Table





Enjoy your baby's daily washing routine, turning it into an easy and practical moment with the new CAMB-2006 changing table.

This stylish design makes it easy to organise and access baby care essentials. a designer piece that will add the perfect touch to a child's room!







CHANGING TABLE CAMB- 2006	External measurements	Material	Colour	Supported Weight	Features	Optional
^ E C C C C C C C C C C C C C C C C C C	Height 102.3 cm Width 83.7 cm Depth 49 cm	Beech Lacquered MDF Melamine Board	White - Natural Wax Anthracite - Natural Wax	15 kg drawer/ shelf 15 kg upholstered changing mat	Includes wall fastening kit Includes 1 drawer and 1 shelf Does not include plastic changing mat	Plastic changing mat PL-1349 Plus 2 Grey Stars / Beige Polka Dots Rabbits

Bathtub







Made from beech wood, this lightweight bath tub features rounded feet for a modern and safe feel. The new large tub redefines the bathing experience, offering comfort and longer usage time. Includes tub, soap holder and drain for easy removal of water. To facilitate its mobility, it has 4 wheels, two of them with brakes, although they can be easily removed to make it fixed.

You can remove all the accessories and transform it into a modern and practical side cabinet.



SMART BATHTUB B-2002	External measurements	Material	Colour	Supported Weight	Features
A 48 cm	Height 91 cm Width 83.7 cm Depth 58 cm	Beech Melamine Board	White Waterwood	15 kg per shelf 15 kg Upholstered changing mat	Rounded feet 1 shelf With 4 wheels, two of them have brakes. You can make it fixed by removing the wheels Includes tub, soap holder, drain and upholstery (White - Grey Stars and Waterwood - Rabbits) Removable upholstery

These bathtubs have a tub, soap holder and drain to bathe your baby comfortably.

These models also incorporate a practical upholstered plastic changing mat and wheels for easy movement.





External measurements

Height 104 cm

Width 79 cm

Depth 49 cm

Material

Melamine board Colour

White

Wood - White

Wood

15 kg drawer

15 kg

upholstered

changing mat

9 kg tub

BATHTUB B-1940





Features	Optional
4 drawers	
Convertible into a dresser by replacing the wheels with fixed feet and removing the tub and other bath tub elements	Bathtub changing mat cover TX-1152
Includes tub, soap holder, drain and upholstery in a choice of the following combinations: White: Grey Stars / Beige Polka Dots / Rabbits White-Wood: Rabbits / Beige Polka Dots Wood: Rabbits / Grey Stars	Dresser feet CP-1963 White / Oak / Natural Wax









BATHTUB B-970	External measurements	Material	Colour	Supported Weight	Features	Optional
4 104 cm × 4 104 cm × 4 104 cm ×	Height 104 cm Width 79 cm Depth 49 cm	Melamine board	White	15 kg drawer 15 kg upholstered changing mat 9 kg tub	4 drawers Convertible into a dresser by changing the wheels for fixed feet and removing the tub and other bath tub elements. Includes tub, soap holder, drain and upholstery in a choice of the following combinations: White: Grey Stars / Beige Polka Dots / Rabbits	Changing mat cover Bathtub TX-1152 Dresser feet CP-1963

BATHTUB B-947	External measurements	Material	Colour	Supported Weight	Features	Optional
4 104 cm 7 104 cm 2 1	Height 104 cm Width 79 cm Depth 49 cm	Melamine board	White	15 kg drawer 15 kg upholstered changing mat 9 kg tub	4 drawers Convertible into a dresser by changing the wheels for fixed feet and removing the tub and other bath tub elements. Includes tub, soap holder, drain and upholstery in a choice of the following combinations: White: Grey Stars / Beige Polka Dots / Rabbits	Changing mat cover Bathtub TX-1152 Dresser feet CP-1963

Bathtub accessories



Micuna bathtub furniture is very practical as you can use it as a bathtub during your baby's first months and later convert it into a changing table for his or her room.

Available in white, with a choice of two upholsteries. Includes a large tub with soap holder and drain. Castors included for easy mobility, with high quality rubber to protect floors.

Thanks to its optional fixed-feet add-on, it can be transformed into a practical dresser.

DRESSER FEET CP-1963



Height 9 x Ø 4 cm Beech Material Colours Natural Wax / Oak / White 4 feet

BALL KNOB TI-926



Optional Colours White / Grey / Natural Wax

STAR KNOB TI-2003



Optional Colour White Pack of 2 units

Optional changing mat



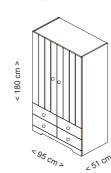
Wardrobes





COLOUR

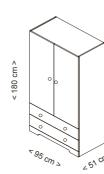
WARDROBE A-1414 PLUS



;	External measurements	Material	Colour	Supported Weight	Features
	Height 180 cm Width 95 cm Depth 51 cm	Lacquered MDF Melamine Board	White	15 kg per drawer/shelf	2 drawers Includes clothes hanger bar, 1 large shelf and white Ball knobs TI-926


Optional Ball Knob TI-926 Grey / Natural Wax Star Knob TI-2003 White

WARDROBE A-1805



External measurements	Material	Colour	Supported Weight	Features
Height 180 cm Width 95 cm Depth 51 cm	Lacquered MDF Melamine Board	White	15 kg per drawer/shelf	2 drawers Includes clothes hanger bar, 1 large shelf and white Ball knobs TI-926

Optional Ball Knob TI-926 Grey / Natural Wax Star Knob TI-2003 White





Micussori

The Micuna Montessori family

Micussori Mirror

Children's mirror with wooden frame in white and learning bar in natural wax. The bar has three heights to adapt to the baby's height, can be removed and turns into a full-length mirror. The surface is made of safety methacrylate with a mirror effect. Includes wall fastening system.



With the help of the bar and the mirror they learn to walk more decisively





MICUSSORI MIRROR MONT-1922	External measurements	Material	Colour	Features	Including
7 170 Op	Height 65 cm Width 110 cm Depth 9 cm	Melamine board Beech	White - Natural Wax	Montessori pedagogy safety mirror with 2 mounting positions (horizontal and vertical) and adjustable bar in 3 heights. Bar heights: 24.5 cm / 31.5 cm / 38.5 cm	Includes wall fastening

Micussori

Children's hanger bar





Thanks to this practical hanger, your child will be able to sort and organise his or her clothes by colour, size or season.

The lower shelf will allow you to keep your folded clothes sorted by type of garment or colour.





Beech Natural Wax - White hang their clothes up and	CHILDREN'S HANGER BAR MONT-1931	External measurements	Material	Colour	Features
TION COMP	134.2	Width 116.4 cm		Natural Wax - White	hang their clothes up and place their shoes on the

Tipi Indie

The Tipi Indie Bed not only provides a safe sleeping space, but also sparks the imagination of the little explorers at home.

Made with the highest quality wood and impeccable finishes, this bed is the perfect combination of modern style and functionality.









COLOURS



TIPI INDIE 140X70 MONT-1979	External measurements	Internal measurements	Material	Colour	Supported Weight	Features	Optional
172.9 cm 7 781.9 cm 2	Height 172.9 cm Width 151.6 cm Depth 87.8 cm	Length 137 cm Width 67 cm	Beech - Pine	Natural Wax	30 kg	Silk-screen printing on the right side of the bed base Includes wooden slatted bed base	Barrier MONT-1863, Mattress CH-1294, Mattress CH-1741 R-P basic

Safety barrier

The Micussori line's safety barrier fits most Micuna 120x60 cm cots. With rounded edges to avoid possible scratches, it is the perfect complement for when your baby learns to get in and out of the cot by himself.

It is also compatible with the Big Martha, Big Nature and Big Trevi 140x70* cot, with the Bed Swing, Big Martha and Big Nature in the cot version* and the Tipi Indie.





Encourages young children to get in and out of bed on their own







SAFETY BARRIER MONT-1863	Measurements	Composition	Colour	Features
776.5 cm 2	Height 34 cm Width 76.5 cm Depth 1.2 cm	Lacquered MDF Plywood Beech	White Waterwood	Montessori safety barrier for cots, beds and Tipi Indie. Consult compatible models* Cots 120 x 60: Place at the lowest height of the bed base and without wheels Cots 140 x 70 and small bed: Set at the lowest height of the bed frame *Models compatible with 140 x 70 cots: Big Martha, Big Nature and Big Trevi Compatible models bed 140 x 70: Big Martha, Big Nature and Bed Swing





Seat

Trotta is also a seat, when the upper step is placed in its backrest position.

Learning

Its side panels contain a fun game, allowing the child to discover letters, numbers and basic geometric shapes, tracing them with the tracing ball. This system will allow your child to have their first experience of writing and drawing at their own pace of learning.





Trotta

Ladder

In the first position, Trotta is a three-step ladder, perfect for the smallest adventurers. The bottom step can be folded inwards, for when the child does not need it and to save space in the home.



Evolving

The second position is designed to support the child as they grow. Thanks to Trotta's innovative guide system, the functionality can be changed with very simple and intuitive movements, without needing any tools. By simply sliding it, the upper step becomes a hidden step, reducing the height of the lift.





TROTTA LEARNING TOWER MONT-1872	External measurements	Material	Colour	Features	Including
12345	Height 91 cm Width 44 cm Depth 46.5 cm	Pine Lacquered MDF Melamine Board	Natural Wax - White	Evolving learning tower with sliding system, shelf convertible into a seat Evolutive in height with folding step and play area	Includes pointer.







OVO, design and avant-garde in your kitchen

It is our most international high chair, the favourite of celebrities, awarded and acclaimed worldwide by specialised magazines and consumers

Don't you want to have your own OVO?

Choose your favourite from the three versions available: OVO ONE, with a Nordic design combined in natural beech wood and white, OVO CITY a modern and sophisticated high chair in mahogany and anthracite grey beech wood, and the OVO TIMBER with an urban design, combining natural wax colour with anthracite grey.

Ready to take on the world?







Convertible into a high chair with optional kit CP-1766

Convertible into a stroller

















BABY LED WEANING

With the new OVO fixed high chair tray your baby will have food within easy reach and a larger surface area to experiment with.





Machine washable.

Leatherette: cleaning with a damp cloth



OVO HIGHCHAIR ORIGINAL PLUS

OVO FABRIC UPHOLSTERY TX-1646

External measurements	Material	Colour	Supported Weight	Features	Optional
Height 85 cm Width 53 cm Depth 50 cm	Plastic material (PE) Beech Metal (City)	One (White - Natural) City (Grey Anthracite - Mahogany) Timber (Grey Anthracite - Natural Wax)	15 kg	Includes 3-position circular tray Plus: Set of straps made of plastic material (PP) Luxe: set of PES Leatherette straps Can be converted into a chair	fabric upholstery TX-1646 feet kit CP-1766 OVO Tray CP-1821

	External measurements	Material	Colour	Features
OVO FEET KIT CP-1766	Length 32 cm	Beech	White Anthracite Grey	Includes 4 feet
	Fator de la companya	Maradal	Oslava	F. A

White / Beige / Pink / City

/ Jean / Planet / Gold

	External measurements	Material	Colour	Features
OVO TRAY CP-1821	Height 1.2 cm Width 42 cm Depth 24 cm	Lacquered MDF	White Anthracite Grey	Optional front tray for Ovo high chair.
	External measurements	Material	Colour	Features

100% Polyester

100% Polyester-

Leatherette (City and Jean)

Height 29 cm Width 33 cm

Depth 32 cm





Nursing rocking chairs

Collection of rocking chairs with refined lines and soft-touch fabric, easy to clean and ergonomically designed

Sophie

Immerse yourself in the soft, soothing rocking of the new Sophie rocking chair, designed to provide unparalleled comfort with every movement. Its minimalist design and impeccable finishes make it a highlight in any room in the house, while its functionality adapts perfectly to your sleeping needs thanks to the side headrests. The new Sophie rocking chair will transform your moments of relaxation into an unforgettable experience.

UPHOLSTERY











Other accessories p. 124

SOPHIE NURSING ROCKING CHAIR	External measurements	Internal measurements	Material	Rocker Colour	Supported weight	Upholstery	Upholstery composition	Features	Optional
267 cW 7 < 61 cm	Height 98.5 cm Width 61 cm Depth 67 cm	Seat: Height 67 cm Width 48.5 cm Depth 52 cm	Polyurethane foam Pine Lacquered MDF	White Waterwood	120 kg	White Leatherette Soft Grey Light Grey Nest green Beige	Light grey/ Nest Green/ Beige/ 100% PES White leatherette 85% PES 15% CO	White Leatherette: Easy to wash *Aqualine fabrics are easy to wash and stain repellent: Soft Grey, Light Grey, Nest Green and Beige	Cushion Hanging bottle holder Fixed feet set CP-1811



Mar



The **Mar** rocking chair offers ample comfort and convenience for both resting and feeding.

Its rotating foot allows you to pick up objects close to you without

Its rotating foot allows you to pick up objects close to you without having to stand up. It does not need a rocker, as it has a **pendulum system** with which you can swing and rock your baby.

UPHOLSTERY





Light Grey Night Grey

Beige Brown

Leatherette White







MAR NURSING ROCKING CHAIR	External measurements	Internal measurements	Material	Colour	Upholstery	Upholstery composition	Supported weight	Features	Optional
\$ \$60m \(\) \$ \$73 cm \(\)	Height 98 cm Width 73 cm Depth 96 cm	Seat: Height 62 cm Width 56.5 cm Depth 50.5 cm	Polyurethane foam Pine Lacquered MDF	White	White Leatherette Light grey Night grey Beige - Brown	White Leatherette 85% PES 15% CO Light Grey/Night Grey/Beige/Brown 100% PES	120 kg	Rotating and pendular Easy wash white leatherette Light Grey, Night Grey, Beige-Brown: Easy-wash, stain-repellent Aqualine fabric	Cushion Hanging bottle holder

Moom



SantiagoSevillano

Nursing rocking chair designed by **Santiago** Sevillano@, with rounded lines, soft touch fabric that is easy to wash and ergonomic design that facilitates breastfeeding and when your baby spits up.

This rocking chair converts into a beautiful modern reading chair for any room in the home by removing the rocker.

UPHOLSTERY









Light Grey







Other accessories p. 124

MOOM NURSING ROCKING CHAIR



External measurements	Internal measurements	Material	Rocker Colour	Upholstery	Upholstery composition	Supported weight	Features	Optional
Height 102.5 cm Width 72.5 cm Depth 85 cm	Seat: Height 69 cm Width 51 cm Depth 37 cm	Polyurethane foam Pine Lacquered MDF	White Waterwood	Light grey Night grey Light grey Earth Pink Beige - Brown	100% PES Aqualine	120 kg	Aqualine fabrics are easy to wash and stain repellent	Cushion Hanging bottle holder

MOOM FOOTREST



External measurements	Material	Upholstery	Upholstery composition	Features
Height 40 cm Width 52.5 cm Depth 52.5 cm	Polyurethane foam Pine Lacquered MDF	Light grey Night grey Light grey Earth Pink Beige - Brown	100% PES Aqualine	Aqualine fabrics are easy to wash and stain repellent. It has wheels

	External measurements	Upholstery	Upholstery composition	Features	
MOOM HANGING BOTTLE HOLDER	Height 170 cm Width 51 cm	Earth pink Light grey Beige	100% PES Aqualine	Aqualine fabrics are easy to wash and stain repellent. Seat and armrest protector with side pockets	



Flor



Relax system Slow System

Pregnancy and the first months of your baby's life is a unique period, a period in which it is very important to take care of yourself and rest. Now you can order any of our nursing rocking chairs with the SLOW SYSTEM, a system that allows you to rest in three comfortable positions. Elevating your feet promotes circulation and helps eliminate swelling during pregnancy.



UPHOLSTERY







Other accessories p. 124



Reading Position







Relax Position





External measurements Optional Features Nursing cushion Hanging bottle holder Fixed feet set CP-1811 Height 99 cm FLOR NURSING **ROCKING CHAIR** Includes Slow System reclining system Width 68 cm SLOW SYSTEM

Depth 84-157 cm

Nanny









Leatherette Leatherette White Grey













Other accessories p. 124

NANNY NURSING ROCKING CHAIR	External measurements	Internal measurements	Material	Rocker Colour	Upholstery	Composition upholstery	Supported Weight	Features	Optional
A ES ON CALOMA	Height 99 cm Width 74 cm Depth 82 cm	Seat: Height 42 cm Width 48 cm Depth 50 cm	Polyurethane foam Pine Lacquered MDF	White Waterwood	Soft Grey House White Leatherette Grey Leatherette	Soft Grey 100% PES House 25% Linen 15% CO 40% Viscous - 20% PES White Leatherette 85% PES 15% CO Grey Leatherette 50% PU 35% PES 15% CO	120 kg	Leatherette: Easy to wash Soft Grey: Easy-wash, stain-repellent Aqualine fabric House: Dry cleaning	Nursing cushion Hanging bottle holder Fixed feet set CP-181
	External measurements Features						Optional		
NANNY ROCKING CHAIR SLOW SYSTEM	Width	t 99 cm n 74 cm 32-114 cm	Ir	ncludes Slow S	stem reclining s	system		Nursing cushion Hanging bottle holder Fixed feet set CP-1811	



Confort



Other accessories p. 124











Also with relax Slow System relax system...

Pregnancy and the first months of your baby's life is a unique period, a period in which it is very important to take care of yourself and rest. Now you can order our COMORT nursing rocking chair with SLOW SYSTEM.

Rest Position







CONFORT NURSING ROCKING CHAIR	External measurements	Internal measurements	Material	Colour	Upholstery	Upholstery composition	Supported weight	Features	Optional
25 ch 7 < 68 cm >	Height 99 cm Width 68 cm Depth 82 cm	Seat: Height 69 cm Width 53 cm Depth 51 cm	Polyurethane foam Pine Lacquered MDF	White	Soft Grey White Leatherette	Soft Grey 100% PES White Leatherette 85% PES 15% CO	120 kg	Easy wash white leatherette Soft Grey: Easy-wash, stain- repellent Aqualine fabric	Cushion Hangingbottle holders Fixed feet set CP-1811

Optional External measurements Features

CONFORT NURSING ROCKING CHAIR SLOW SYSTEM

Height 99 cm Width 68 cm Depth 82-155 cm

Includes Slow System reclining system

Nursing cushion Hanging bottle holder Fixed feet set CP-1811

Rocking Chair Upholstery Colours





Sophie



Mar



Moom



Flor

Nest



Nanny



Confort



Colour

White

Features

Available as an accessory for the Sophie,

Flor, Nanny and Confort rocking chairs.

Rocking Chair Accessories

NURSING CUSHION	Measurements	Material Composition			Features
	Width 29 cm Length 38 cm	Polyurethane Foam	Soft Grey 100% PES Light Grey/Night Grey/Brown/Bei Nest Green 90% Polyester 1 Galaxy Grey 100% PE Leatherette White 85% PES Grey Polypropylene 50% PU 35%	ge/Earth Pink/ 0% Nylon ES 15% CO	Available in all upholsteries
HANGING BOTTLE HOLDER	Measurements	rements Composition			Features
	Height 76 cm Width 26-38 cm	Light Grey/Night Gre Green 90% Leatherette V	Grey 100% PES y/Brown/Beige/Earth Pink/Nest Polyester 10% Nylon White 85% PES 15% CO 50% PU 35% PES 15% CO	Aqualine fabrics are easy to wash and s repellent (unlike leatherette upholstery, must be washed with a damp cloth) Seat and armrest protector with side po	

Material

Beech



FIXED FEET SET CP-1811

Measurements

Height 7,5 cm cm

Width 7 cm

Depth 8 cm